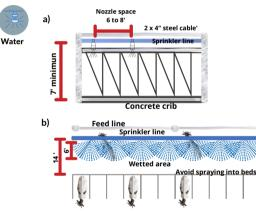


- Distance between fans = 24 30 feet
- Tilt fans 20 24 degrees aim at the stall below the next fan in line.
- Air velocity should be 4-6 mph during periods of heat stress in ٠ resting area, feeding area and holding pens.
- Always clean and maintain fans and sprinklers before warm season



Typical feedline with sprinklers a) front view b) view from the top. Not to scale. Information is intended as a guide. (Adapted from Harner, et. al, 1999.)

Fans and sprinklers should

ones used on feed line.

to come on at 65°F.

correctly.

follow the same priciples as

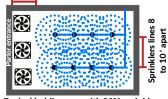
Holding pen fans should be set

Wet cows to skin, the udder

will not get wet when done

- Set soaker system to initiate at a temperature of 66 to 68°F
- Wet cows to skin
- Wet cycle <2 minutes
- Use low pressure to get large water droplets

Drip dry area



Typical holding pen with 360° sprinklers and fans. Not to scale. Information is intended as a guide.

Breeding as strategy to improve heat tolerance

Some cows have a naturally shorter hair coat. Those cows, called "slick." have this different hair coat due to a mutation in the prolactin receptor gene. This mutation occurs naturally in some breeds and is dominant - meaning inheritance of one copy of the gene leads to the offspring having short hair.

The slick gene was introduced to the Holstein breed. and recent studies have shown that slick cows are more heat tolerant and that the slick gene minimizes the effects of heat stress on milk production.



Slick animals have a short and sleek hair coat that was most obvious because of the verv short hair on the face and poll.

Introducing the slick gene in your herd can be an effective way to improve the weather resilience of your cows!



MSU Extension dairy team

Find us at:





MSU Extension Dairy Team

@DairyMsu

Dairy at MSU

@MSUExtensionDairvTeam

For additional information or if you are interested in discussing your heat stress abatement strategies, please do not hesitate to contact Michigan State University Extension / Dairy Team personnel. To contact an expert in your area, visit https://extension.msu.edu/experts, or call 888-MSUE4MI (888-678-3464).



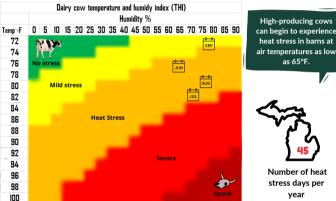
MSU is an affirmative-action, equal-opportunity employer, committed to achieving excellence through a diverse workforce and inclusive culture that encourages all people to reach their full potential. Michigan State University Extension programs and materials are open to all without regard to race, color, national origin, gender, gender identity, religion, age, height, weight, disability, political beliefs, sexual orientation, marital status, family status or veteran status, issued in furtherance of MSU Extension work, acts of May 8 and June 30, 1914, in cooperation with the U.S. Department of Agriculture. Quentin Tyler, Director, MSU Extension, East Lansing, MI 48824. This information is for educational purposes only. Reference to commercial products or trade names does not imply endorsement by MSU Extension or bias against those not mentioned.

MOVING MICHIGAN DAIRY FARMS TOWARDS CLIMATE AND WEATHER RESILIENCY

MOST OF THE STATE OF MI HAS WARMED TWO TO THREE DEGREES (F) IN THE LAST CENTURY.

Change in temperature is accelerating, Experiencing warmer nighttime temperatures and winters

The temperature-humidity index (THI) takes into account both temperature and humidity to estimate the level of heat stress cows will experience based on environmental conditions.





as 65°F.

stress days per year Source: Laporta et al. 202

Months in the graph indicate a THI calculated using Michigan's average high temperature and average humidity.

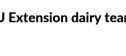
Impact of heat stress







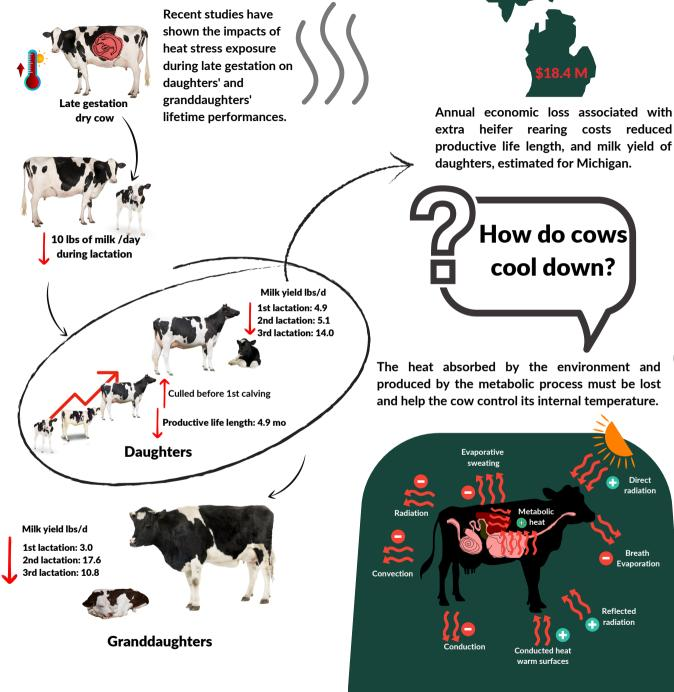
- Insulin concentration Early embryonic death Heat shock protein
 - Catabolic hormones
- Blood NEFA and glucose
- Ruminating and lying time
- Milk and components yield
- External estrus signs Fertility
- Prolactin •
- Heat shock protein
- Blood flow to uterus
- **Gestation length**
- Future milk production
 - Mammary involution







2 Generations!!!



Once the environment temperature exceeds the cow's internal temperature, evaporation is the only efficient way to lose heat.

Metaholi

Conducted heat warm surfaces Reflected

radiation

cool down?

Opportunities

Appropriate cooling system relies in 3 components



Air velocity Water Shade

When installing a cooling system, prioritize areas where heat stress is more severe: it will have the most return and is easier to implement:

